Light Vehicle Diesel Engines First Edition



LEARNING OBJECTIVES (1 of 2)

1.1 Prepare for the light Vehicle Diesel engine (A9) ASE certification test content area "A" (general Diagnosis).

1.2. Explain how a four-stroke cycle engine operates.

1.3. List the various characteristics by which vehicle engines are classified.

PEARSON

LEARNING OBJECTIVES (2 of 2)

1.4 Discuss how a compression ratio is calculated.

1.5 Explain how engine size is determined.

1.6 Describe how displacement is affected by the bore and stroke of the engine.

ENGINES (1 of 2)

Purpose/Function of Engine

 Convert heat energy into mechanical energy

- Mechanical energy
 - Propel vehicle
 - Power air-conditioning & power
- steering – Produce electrical power
- Chemical energy in fuel is
- converted to heat energy
- By burning fuel at controlled rate



Engine Dynamometer

PEARSON

ENGINES (2 of 2)

Combustion

- Chemical energy converted to heat energy
- By burning diesel fuel at a controlled rate
 - Convert diesel fuel energy into heat
 - Within a combustion chamber
 - Combustion occurs above piston






FIGURE 1-5

PEARSON

FOUR-STROKE CYCLE OPERATION (1 of 1)

- 4-Stroke Cycle
 - Developed by Nikolaus Otto
- Stroke
 - Movement of piston from TDC to BDC
 - Piston moves up and down, or
 - Reciprocates (moves up and down) in a cylinder
 - Piston is attached to crankshaft with connecting rod



QUESTION 1: ?

Which engine stroke brings in air?

PEARSON

ANSWER 1:


Intake.


ENGINE CONSTRUCTION OVERVIEW (1of 3)

• BLOCK

- Solid frame, called an engine block
- Constructed of cast iron or aluminum
- Provides foundation for engine components & systems







ENGINE CONSTRUCTION OVERVIEW (2 of 3)


ROTATING ASSEMBLY

- Pistons are installed in block

- Move up and down during engine operation
- Connected to connecting rods
- Connect pistons to crankshaft
- Crankshaft converts up/down piston motion
- To rotary motion, transmitted to drive wheels

FIGURE 1-3





ENGINE CONSTRUCTION OVERVIEW (3 of 3)

CYLINDER HEAD

- Seals top of cylinders in engine block
- Contains both intake valve that allow air & and fuel in
- Exhaust valves, which allow spent gases out
 Constructed of cast
- iron or aluminum
- Machined for valves



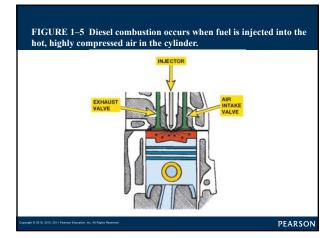
DIESEL ENGINES (1 of 10)

Compression Ignition Engine

- Invented by Rudolf Diesel (1858–1913)

- Uses heat created by compression to ignite fuel
- Requires compression ratios of 16:1 & higher
- Incoming air is compressed until the temperature
 reaches about 1,000°F (540°C) heat of compression
- Piston reaches TDC, fuel is injected into cylinder
- Ignited by hot air
- As fuel burns, it expands and produces power

PEARSON



DIESEL ENGINES (2 of 10)

Diesel Engine Advantages

- Compared to similar size gasoline engine:
 - 1. More torque output
 - 2. Greater fuel economy
 - 3. Long service life

DIESEL ENGINES (3 of 10)

Diesel Engine Disadvantages

- Compared to similar size gasoline-powered engine:
 - I. Engine noise, especially when cold and/or idling
 - 2. Exhaust smell
 - 3. Hard starting in cold weather
 - 4. Overall weight, heavier than a gasoline engine
 - 5. Fuel availability
 - 6. Extra cost compared to a gasoline engine

PEARSON

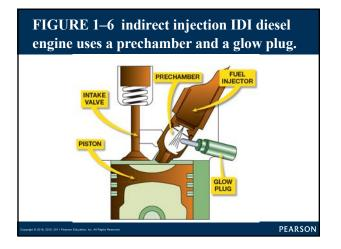
CHART 1-1 Comparison between a typical gasoline and a diesel engine.

SYSTEM OR COMPONENT	DIESEL ENGINE	GASOLINE ENGINE
Block	Cast iron and heavy	Cast iron or aluminum and as light as possible
Cylinder head	Cast iron or aluminum	Cast iron or aluminum
Compression ratio	17:1 to 22:1	8:1 to 12:1
Peak engine speed	2500 to 5000 RPM	5000 to 8000 RPM
Pistons	Aluminum with combustion pockets and heavy-duty connecting rods	Aluminum, usually flat top or with valve relief, but usually no combustion pockets except for engines with gasoline direct injection (GDI)

DIESEL ENGINES (4 of 10)

Indirect Diesel Injection (IDI)

- Fuel injected into small pre-chamber
- Connected to cylinder by narrow opening
- Initial combustion takes place in pre-chamber
- Slowing rate of combustion, reduces noise
- Requires use of a glow plug for cold starts

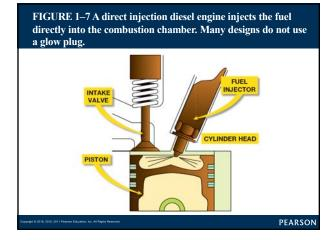




DIESEL ENGINES (5 of 10)

Diesel Injection (DI)

- Fuel injected directly into cylinder
- Piston has depression where initial combustion takes place
- Generally more efficient than IDI engines
- Tendency to produce greater amounts of noise



DIESEL ENGINES (6 of 10)

Fuel Injection

- Ignition occurs by injecting fuel into air charge
- Heated by compression to about 1,000°F (538°C)
- Chemical reaction of burning fuel creates heat
- Causes gases to expand & piston to rotate crankshaft



DIESEL ENGINES (7 of 10)

Three Phases of Combustion

- Ignition Delay

 Near end of compression stroke, fuel injection begins, but ignition does not begin immediately, delayed

- Rapid Combustion
 - Fuel first starts to burn, creating sudden rise in pressure
 - Sudden & rapid rise in combustion chamber pressure
 - Causes characteristic diesel engine knock

Controlled Combustion

- Rest of fuel in combustion chamber begins to burn & injection continue
- Process occurs near injector that contains fuel surrounded by air
- Fuel burns as it mixes with air

PEARSON

QUESTION 2: ?

Which phase of combustion causes a sudden and rapid rise in combustion chamber pressure, which causes the characteristic diesel engine knock?

ANSWER 2:

Rapid Combustion

PEARSON

FIGURE 1–8 Cutaway of an overhead valve (OHV) V-8 engine showing the lifters,



DIESEL ENGINES (8 of 10)

Valve & Camshaft Arrangements

- intake & exhaust valves controlled by camshaft
- Used to open valves
- Older diesels uses 1 intake valve & 1 exhaust valve
- Many newer engines use 2 intake & 2 exhaust valves



DIESEL ENGINES (9 of 10)

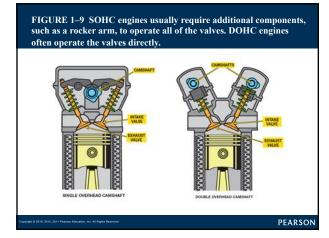
- Overhead Valve (OHV) Engine
- Camshaft is located in block
 Valves are operated by lifters, pushrods, &rocker arms.
- Pushrod engine
 - Pushrods to transfer motion of camshaft lobes to valves
- Cam-in-block design
 Describe overhead valve or pushrod design
- Overhead valve (OHV)
 Overhead valve engine has camshaft in block, valves are in cylinder head

PEARSON

DIESEL ENGINES (10 of 10)

Overhead Camshaft

- Camshaft in cylinder head
- Called overhead camshaft-type
- Single Overhead Camshaft (SOHC)
 One overhead camshaft used
- Double Overhead Camshaft (DOHC)
 - Two overhead camshafts are used,
 - One cam operating intake valve & other operating exhaust valve



ENGINE SIZE (1 of 4)

- BORE
 - Diameter of cylinder
 - Measured in inches or millimeters (mm)
 - Larger the bore greater the piston head area
 - Pressure is measured in units, such as PSI
 - Greater area of piston head (square inches)
 - Higher force exerted by pistons to rotate crankshaft

PEARSON

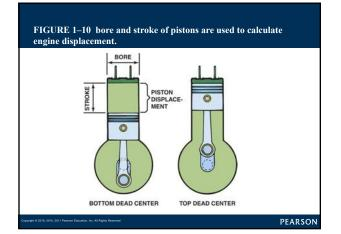




FIGURE 1–11 crankshaft determines the stroke of the engine, which is the difference between the centerline of the crankshaft journal and the centerline of the connecting rod journal



ENGINE SIZE (2 of 4)

STROKE

- Distance piston travels from TDC to BDC
- Distance determined by
- throw of crankshaft
- Throw is distance from centerline of crankshaft
- To centerline of
- crankshaft rod journal
- 1/2 the stroke



PEARSON

ENGINE SIZE (3 of 4)

• <u>NOTE:</u> Changing connecting rod length does not change stroke of an engine. Changing connecting rod only changes position of piston in the cylinder. Only crankshaft determines stroke of an engine

PEARSON

PEARSON

QUESTION 3: ?

Which is the definition of engine stroke?

ANSWER 3:

The distance the piston travels.

PEARSON

ENGINE SIZE (4 of 4)

Displacement

- Cubic inch (cu. in.) cubic centimeter (cc) volume displaced
- How much air is moved by all of pistons
- A liter (L) is equal to 1,000 cubic centimeters
- Engines identified by their displacement in liters

Cubic inch displacement = $\pi R^2 X$ Stroke X Number of cylinders

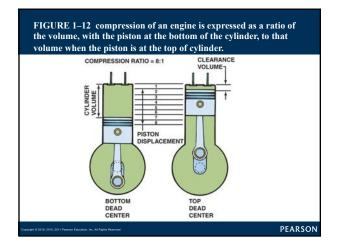
PEARSON

COMPRESSION RATIO (1of 4)

Compression Ratio

- Ratio of difference in cylinder volume
 - When piston is at bottom of stroke to
 - Volume in cylinder above piston when piston is at TDC

 $Compression Ratio = \frac{Volume BDC}{Volume TDC}$





Think of a 2-Liter Bottle

тесн тір

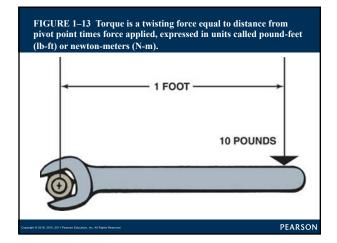
A two-liter bottle contains two liters of liquid. This is the volume of all four cylinders combined in a twoliter four-cylinder engine. A six-liter engine would therefore have the piston displacement of three twoliter bottles.

PEARSON

TORQUE (1of 4)

• Torque

- Rotating force that may or may not result in motion
 - Amount of force multiplied by length of lever
 - Through which it acts
 - Force of 10 pounds applied to end of 1 foot long wrench
 - To turn a bolt, a torque of 10 pound-feet (lb-ft) is achieved
 - Form of Work





Is torque ft-lb or lb-ft?

?

FREQUENTLY ASKED QUESTION

Definition of torque is a force (lb) applied to an object times the distance from that object (ft). Therefore, based on the definition of the term, torque should be:

• Ib-ft (a force times a distance)

• Newton-meter (N-m) (force times distance) However, torque is commonly labeled, even on some torque wrenches, as ft-lb.

PEARSON

POWER (1 of 2)

Definition of Power

- Rate of doing work or torque
- Horsepower & Altitude
 - Air density lower at high altitude
 - Power reduced at high altitude
 - One Horsepower =
 - Power to move 550 pounds one foot in one second,
 - Or 33,000 pounds one foot in one minute
 - -(550 lb * 60 sec = 33,000 lb).

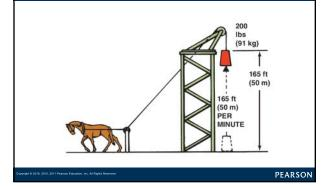
POWER (2 of 2)

Horsepower Formula

- Horsepower is torque times RPM divided by 5252
- Horsepower = Torque * RPM/ 5252.

PEARSON

FIGURE 1–14 One horsepower is equal to 33,000 foot pounds (200 lbs X 165 feet) of



How to Explain the Difference between Horsepower and Torque

TECH TIP

As Carroll Shelby, well-known race car driver and business owner said, "Horsepower sells cars, but torque wins races." Torque determines how fast the vehicle will accelerate, and horsepower determines how fast the vehicle will go..

Summary (1 of 2)

- The four strokes of the four-stroke cycle are intake, compression, power, and exhaust.
- Gasoline engines draw an air-fuel mixture into the combustion chamber, but only air enters a diesel engine on the intake stroke.
- Engine size is called displacement and represents the volume displaced by all of the pistons.

PEARSON

Summary (2 of 2)

- There are three distinct phases or parts to the combustion in a diesel engine:
 - Ignition delay
 - Rapid combustion
 - Controlled combustion
- The term power means the rate of doing work. Power equals work divided by time. Work is achieved when a certain amount of mass (weight) is moved a certain distance by a force.